Be Inspired by...

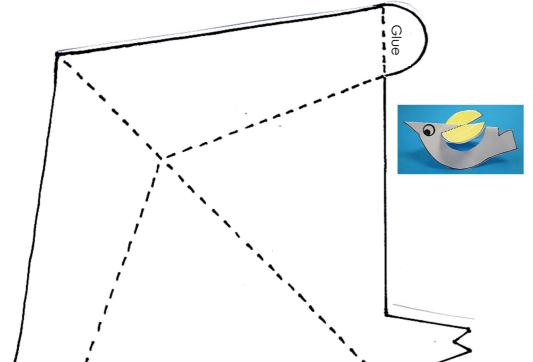
Library Landscape – A Myriorama for Nottinghamshire

How To: Make a boat for the Myriorama water and a bird for the Myriorama sky!



BOAT

- 1 Cut out around the solid black outline.
- 2 Fold in half diagonally on the dotted line.
- 3 Fold the sail on the dotted line.
- 4 Open and refold dotted lines in reverse.
- 5 Glue the tab to close the stern (back).
- 6 Decorate.



BIRD

- 1 Cut out around the solid black outline.
- 2 Fold in half diagonally on the dotted line.
- 3 While folded cut the wings on the solid line.
- 4 Fold the dotted lines to open the wings.
- 5 Decorate.

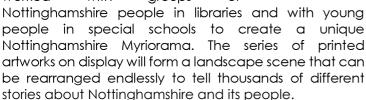
Don't miss the Myriorama Exhibition at:

Worksop Library 3 May to 11 June Retford Library 13 June to 20 July Mansfield Central Library 25 July to 4 September

Arnold Library 8 September to 16 October

West Bridgford Library 28 March to 13 May 2018


Inspire and Sue Rowland, artist from Leicester Print Workshop, have worked with groups of



https://www.inspireculture.org.uk/arts-culture/community/









© BBC 2007 Reg. charity England & Wales no. 802052 and Scotland no. SC039557

